



















This is an important notice from Inagi City.

starting in April 2023

the method of disposing of Plastic waste Glass and Ceramics

will change!



Plastic Waste Separation Guide

Please separate your waste and do your part to recycle!



We will start collecting recyclable plastic waste in new designated collection bags.



Building a recycling-oriented city by promoting 4R+1

Waste and Recycling Section, Living Environment Division, Urban Environmental Development Department, Inagi City

English Spanish Korean

Chinese

Portuguese



Items covered

For PET bottles that contained drinks or other liquids and that have the mark (Cans and PET bottles)

For items with at least one side that is 50 cm or longer, see Oversized waste.

Starting in 2023,





waste that was previously separated into Combustibles or that is not dirty and is made of only plastic will be collected on

in designated collection bags.







Bags (e.g., for snacks, food, detergent, shampoo refills, and plastic bags)



Container bottles (except PET bottles) (e.g., for PET bottles)



Labels and caps



Packaging containers (e.g., egg packages and food packages)



Containers from convenience store lunch boxes, etc.



Hard plastics (e.g., reusable lunch boxes, cups, buckets, and hangers)



Baskets, buckets, and chairs



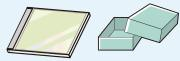
Cushioning and packaging materials



Sponges



Toothbrushes



Cases (e.g., for CDs, DVDs, and storage) with sides shorter than 50 cm



Planters, flowerpots, and watering cans

Separating plastic waste is time-consuming and hard... Can't I put it in with burnable garbage?

Separating, collecting, and recycling plastic waste—which is a major cause of ocean pollution—will prevent it from spilling into the ocean and reduce the carbon dioxide generated by burning it, decreasing the burden on the environment.

Your efforts will help preserve the environment. Please do your part to recycle plastic wastel



Precautions when separating waste



For complex products made of plastic and metal, wood, rubber, etc.



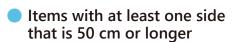
Non-Combustibles

Toys, boots, hangers with metal handles, glasses, ladles, spatulas, umbrellas, etc.

Items that are separated and collected according to other laws and regulations or systems based on them

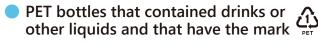
Devices subject to the Act on Recycling of Small Home Appliances

















Small home appliance collection boxes, etc.





Materials that can seriously hinder recycling

Blades Kitchen knives, cutters, graters, safety razors, etc.





Toxic and metalic waste

Devices that use lithium-ion batteries

Heated tobacco, portable batteries, etc.

Note: Small items can also be placed in small home appliance collection boxes.

Spray cans, gas cylinders, lighters, batteries, etc.







Toxic and metalic waste

Glass fragments



Cutting boards (5 mm or thicker), Reinforced plastic products (e.g., rackets, golf club shafts)



Non-Combustibles

Items that may cause infection, such as medical waste





These cannot be collected by the city.

Please consult a medical institution or pharmacy.

How to dispose of plastic waste

Use up the content (or eat everything inside) of them.

If they are not dirty, put them in a designated plastic waste collection bag as-is.



Should I peel off price tags and other stickers on lids?



Please peel them off if they can come off easily. You do not have to peel them off if it is too difficult.



Should I dispose of wrappers that are silver on the inside (e.g., candy wrappers) as plastic waste?



If there is a mark on the wrapper, dispose of it as plastic waste even if it is silver.



Cleaning dirty items

Clean dirty items by rinsing them.

If you cannot clean them, dispose of them as burnable or non-burnable waste.



(Q) Why can't I put in something dirty?



How do I clean items to be disposed of?



If you put in something dirty, the matter will spread and result in other plastic waste items becoming unrecyclable.





Use up the content and lightly rinse or wipe them off. Please empty bags from snacks and other foods by turning them upside down and shaking them so there is nothing left over.



Put them in a designated plastic waste collection bag.

Do not put the bag inside of another as it will interfere with the sorting processwhen recycling.





For items with at least one side that is 50 cm or longer, see Oversized waste.



- You can keep collection bags small by crushing or cutting up waste before putting it in the designated collection bag and disposing of it.
- You will still be able to bring Styrofoam trays to collection centers at shared facilities, supermarkets, etc.

Collection frequency and designated collection bags



OX Dissers . let house

Starting in 2023,

Combustibles



Collected twice a week

Non-Combustibles



Collected twice a month

plastic waste



Collected once a week

By 8:00 a.m. on the collection day

If you live in a detached house, place the bag in front of your house (on your property alongside the road). If you live in an apartment building, place it at the designated garbage collection location.



Many rechargeable home appliances contain lithium-ion batteries. There is a risk of them heating up or catching on fire when too much force is applied to them.





A rechargeable product that caught on fire



Electronic cigarettes



Smartphones



Electric toothbrushes



Handheld



Electric shavers

Please follow the disposal rules when throwing them away.

Source: The Japan Containers and Packaging Recycling Association

Plastic waste collection bags

Now on sale

Plastic waste collection bags will cost half the price of those for burnable and non-burnable waste in order to encourage people to recycle more plastic.

Please do your part and separate your waste appropriately.



Туре	Capacity	Price (10 bags per pack)	Туре	Capacity	Price (10 bags per pack)
Extra small	5L	50 yen	Large	40L	400 yen
Small	10L	100 yen	Business use	45L	725 yen
Medium	20L	200 yen			

Note: In principle, offices and stores dispose of business-related waste by themselves. However, they can dispose of 3 or fewer 45 liter bags (weighing 15 kg) of combustible, non-combustible, and plastic waste if they buy the designated general business-related waste collection bags (application for disposal required in advance).

Designated plastic waste collection bags are scheduled to start being sold by distributors starting in January 2023

Please refer to the Waste and Recycling Calendar to find your nearest collection bag distributor designated by Inagi City.

Recycling glass and ceramics

Starting in April 2023, you will be able to dispose of glass and ceramics

—which are currently disposed of as hon-Combustibles in pink designated collection bags—



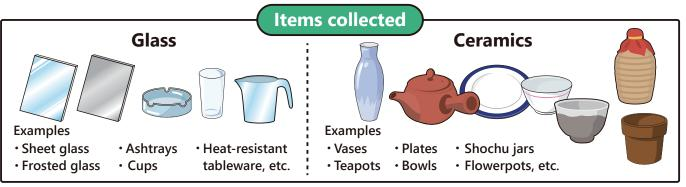
by putting them in separate plastic bags (no designation) and placing them

at recyclable item collection stations on the same days as Glass bottles .

Purpose and **Effect**

Currently, glass and ceramics are collected as non-burnable garbage, sorted and crushed, then incinerated. The Regional Association for Waste Management and Resource Recycling is conducting a resource circulation by recycling those as an eco-cement product. However, we are starting a business to reduce CO₂ produced by the incineration.

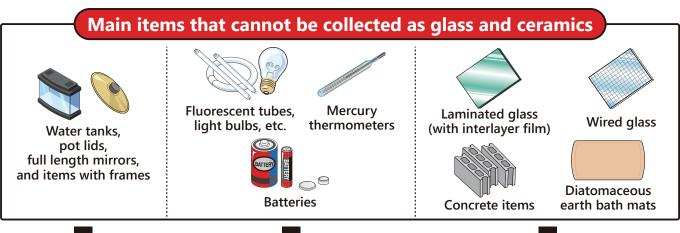
From now on, after collecting them as a resource, they will be crushed into small pieces without incineration and made into "recycled sand," which will be used as a material for civil engineering work.



Note: You can dispose of broken items, but for collection workers' safety, please wrap them in paper, write 「割 れ 物 注 意」(Broken items inside) or a similar warning on it, and put them in a plastic bag before disposing of them.

Note: Make sure that glass and ceramic items are empty before disposing of them. They must be 30 cm or shorter to fit in the collection basket.

If they are 30 to 50 cm long, dispose of them as non-burnable garbage. If they are longer than 50 cm, dispose of them as oversized waste.









Professional collector.

These cannot be collected by the city.

Waste and Recycling Section, Living Environment Division, **Urban Environmental Development Department, Inagi City**

2111 Higashinaganuma, Inagi City 7206-8601 Tel: 042-378-2111 Fax: 042-378-3310

